





FULL YEAR 2019 RESULTS

Analysts Conference Call – 13 March 2020



SIGNIFICANT INCREASE IN THE OPERATING INCOME

€14.4bn

Premium Income

Increase in both P&C and L&H insurances

€413m

Economic Operating Income


Non life combined ratio of 97.0%

€345m

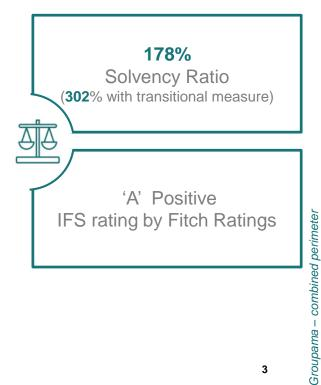
Net Income

Capital gains realised notably on the sale of a building in Paris











GROUPAMA GROUP FY 2019 RESULTS

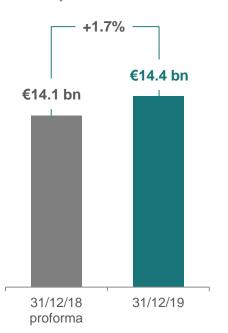
- 1. Business performance
- Financial strength
- Appendices



Business performance

PREMIUM INCOME

Total premium income



Premium income breakdown

Premium income	31/12/18	31/12/19	Like-for-like	
In millions of euros	Proforma	31712713	Δ	
P&C	7,296	7,377	+1.1%	
France	5,621	5,755	+2.4%	
International	1,675	1,623	-3.2%	
L&H	6,673	6,836	+2.4%	
France	5,936	6,102	+2.8%	
International	737	734	-0.4%	
Total Insurance	13,969	14,213	+1.7%	
Financial businesses	169	168	-1.0%	
Total – Groupama	14,138	14,381	+1.7%	

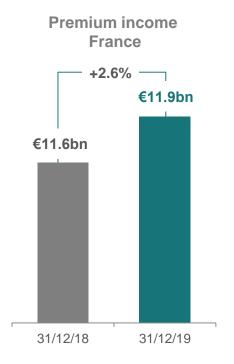


Business performance

FRANCE AND OUTSIDE FRANCE PREMIUM INCOME

Premium income

International





31/12/19

31/12/18

proforma

International premium income breakdown

In millions of euros	31/12/19	Like-for-like Δ
Italy	1,334	-9.9%
CEEC (Hungary, Romania, Bulgaria)	618	+7.0%
Other countries (1)	404	+14.1%
Total Insurance - International	2,357	-2.3%

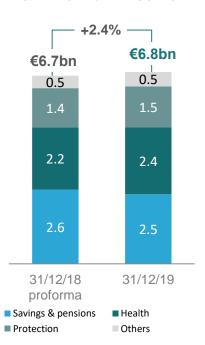
(1) mainly Turkey and Greece



Groupama

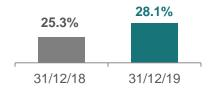
LIFE & HEALTH INSURANCE

L&H Premium income



Share of unit-linked in individual savings reserves

(France)



Share of unit-linked in group pensions reserves

(France)

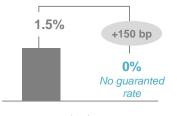


Financial Leeway (Groupama Gan Vie)

Inforce business



New business



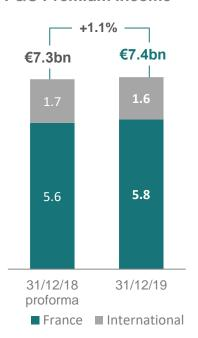
31/12/2019

- Asset yield (GGVie)
- Average guaranted rate

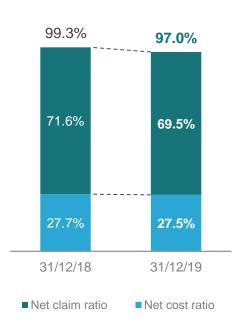
Business performance

PROPERTY & CASUALTY INSURANCE

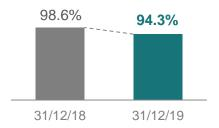
P&C Premium income



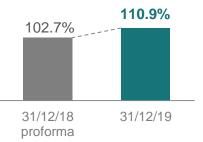
Non-life combined ratio Group



Non-life combined ratio France



Non-life combined ratio International





Group results

ECONOMIC OPERATING INCOME

Operating income P&C

In €m	France	Int'l	Total P&C
31/12/18	59	13	72
31/12/19	223	-110	113

Operating income L&H

		France		Total L&H	
In €m	GGVIE	Other entities	Other Total Int		
31/12/18	80	172	252	30	282
31/12/18	128	211	339	14	353

Operating income Total Insurance



Breakdown of Groupama operating income

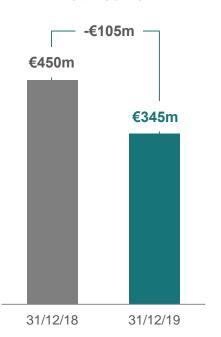
In €m	31/12/18	31/12/19
Insurance	354	466
Financial activities	34	38
Holdings	-89	-90
TOTAL	298	413



Group results

NET INCOME

Net income



Breakdown of Groupama net income

In €m	31/12/18	31/12/19
Economic operating income	298	413
Net realised capital gains (1)	351	354
Long-term impairment losses on financial instrument (1)	-7	-71
Gains or losses on financial assets booked at fair value (1)	-25	9
Financing expenses	-57	-63
Net profit from disposal activities	-2	-4
Goodwill impairment	0	-183
Other costs and income	-109	-110
Net income	450	345

(1) amounts net of profit sharing and tax



GROUPAMA GROUP FY 2019 RESULTS

- 1. Business performance
- 2. Financial strength
- 3. Appendices

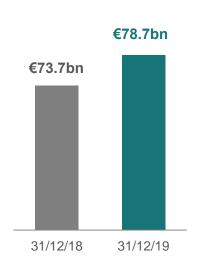


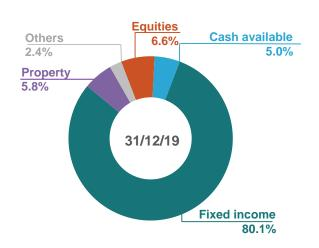
ASSET BREAKDOWN

Asset portfolio*









In € bn	31/12/18	31/12/19
Fixed income	5.2	7.4
Equities	0.6	1.2
Property	2.2	2.3
Total	8.0	10.9

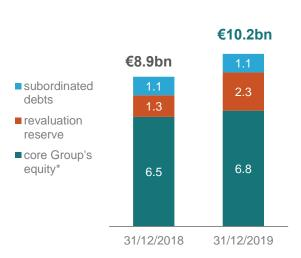


^{*} Fair value, excluding unit linked, repurchase agreements and minorities

Balance sheet

GROUP'S EQUITY

IFRS Group's equity (in €bn)



^{*} Core Group's equity: initial capital, retained earnings

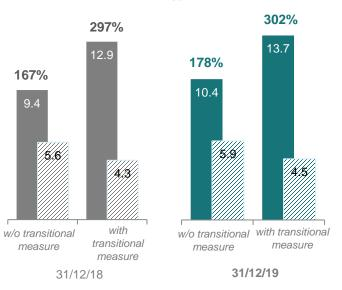




Balance sheet

SOLVENCY RATIO

Solvency ratio with and without transitional measure



Solvency ratio roll-forward

ratio w/o transitional measure



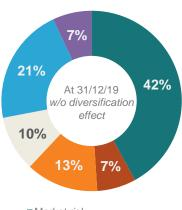
eligible own funds (S2)

/// /// capital requirement (SCR)



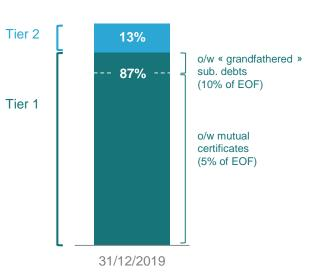
CONTRIBUTION TO SCR, ELIGIBLE OWN FUNDS AND SENSITIVITIES

Contribution to SCR by risk



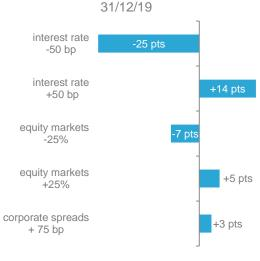
- Market risk
- Counterparty default risk
- ■Life underwriting risk
- Health underwriting risk
- Non-life underwriting risk
- ■Operational risk

Eligible Own Funds (1)





Sensitivities *



^{*} Of solvency ratio with transitional measure



GROUPAMA GROUP FY 2018 RESULTS

Q&A Session



GROUPAMA GROUP FY 2019 RESULTS

- 1. Business performance
- 2. Financial strength

3. Appendices

- Responsible investor
- Ranking
- Asset portfolios
- Subordinated debts





Nearly €2 billion commitment:
private equity, loan funds,
transportation infrastructure, energyenvironment, commercial real estate
projects...

of which €600 million commitment in support of major infrastructure projects

Almost half directly dedicated to finance the **energy transition**

Property and forest assets



21,000 ha of sustainably managed forests allowing to store 10 Mt of carbon

ISO 14001 certification of our property activities, guaranteeing the quality of environmental assets management

Green bonds



Nearly €500 million
outstanding amount
of green or socially responsible bonds

Product offers



Launch of a sustainable profile in the Delegated Management unit-linked offers

Wider range of green or durable debt securities, 100% committed to energy transition and climate risk mitigation



Appendices

RANKING IN FRANCE



1 ST

IN AGRICULTURAL INSURANCE

(% of total premiums)



2_{ND}

IN INDIVIDUAL PROTECTION

(revenue)



1 ST

INSURER OF

LOCAL AUTHORITIES (number of towns insured)



2ND

IN HOME INSURANCE

(revenue)



1 ST

IN INDIVIDUAL

HEALTH (revenue)



4TH

IN MOTOR
INSURANCE
(revenue)

8тн

MULTI-LINE INSURER

3RD

Property & Casualty insurer

12TH

Life & Health insurer

6.5 MILLION

MEMBERS AND CUSTOMERS

25,000

EMPLOYEES



Appendices

RANKING IN THE INTERNATIONAL MARKETS

3 major markets



Italy

9th insurer in non life



Romania

5th insurer in non life



Hungary

4th insurer in non life 1st player in bancassurance with the partnership with OTP Bank

Other markets













Turkey

Greece

Bulgaria

Slovakia

Tunisia

China

9 COUNTRIES OUTSIDE FRANCE

5.5 MILLION CUSTOMERS

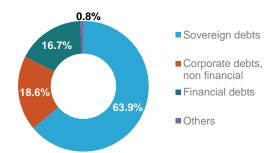
6,500 EMPLOYEES



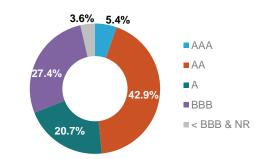
FIXED INCOME PORTFOLIO AT 31/12/2019

MARKET VALUE

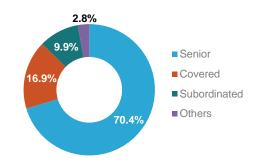
Breakdown by type of issuer



Breakdown by issuer's rating



Breakdown by subordination



Breakdown by geographic area





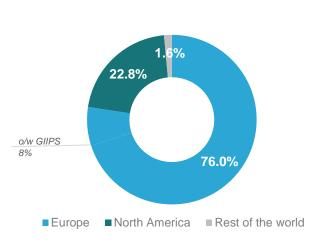
EXPOSURE TO € ZONE SOVEREIGN DEBTS

	31/12/18				31/12/19			
In €m	Cost value gross amount	Fair value gross amount	Unrealised capital gains or losses gross amount	Unrealised capital gains or losses net amount*	Cost value gross amount	Fair value gross amount	Unrealised capital gains or losses gross amount	Unrealised capital gains or losses net amount
Spain	2 ,193	2,842	649	78	2,207	3,076	869	132
Greece	-	-	-	-	-	-	-	-
Ireland	10	11	1	0	16	17	1	0
Italy	7,148	8,084	936	146	6,947	8,634	1,687	314
Portugal	13	14	0	0	6	6	0	0
Total	9,365	10,951	1,586	225	9,176	11,733	2,557	446



EQUITY PORTFOLIO AT 31/12/2019

Breakdown by geographical area



Issuer breakdown

Market value	31/12/19
Consumer goods, cyclical	18.7%
Industrials	15.3%
Commodities	4.5%
Energy	4.2%
Health	10.8%
Utilities	4.1%
Consumer goods, non cyclical	4.5%
Financials	18.5%
Technology	15.3%
Telecommunications	3.1%
Others	1.0%
Total Equity Portfolio (excl. strategic shareholdings)	100.0%



Appendices

PROPERTY PORTFOLIO AT 31/12/2019

Breakdown by geographical area

Market value	31/12/2019
Paris	81%
Paris area	12%
Province	7%
Total property portfolio * (France)	100%

^{*} Assets managed by Groupama Immobilier

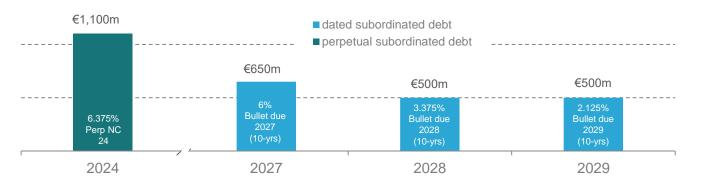
Breakdown by nature

Market value	31/12/2018
Commercial	75%
Résidential	21%
Forests	4%
Total property portfolio * (France)	100%

^{*} Assets managed by Groupama Immobilier



SUBORDINATED DEBTS: MATURITY / CALL DATE BREAKDOWN



Туре	Outstanding amount as at 31/12/2019 (€m)	Coupon	Call date	Maturity date	S2 treatment	IFRS treatment
TSDI	1,100	6.375%	28/05/2024	Perpetual	Tier 1 (grandfathering)	Own funds
TSR	650	6%	N/A	23/01/2027	Tier 2	Financial debts
TSR	500	3.375%	N/A	24/09/2028	Tier 2	Financial debts
TSR	500	2.125%	N/A	16/09/2029	Tier 2	Financial debts



Cyril Roux

Group Chief Financial Officer cyril.roux@groupama.com

Sylvain Burel

Group Communications Director sylvain.burel@groupama.com

Investor Relations

Yvette Baudron

yvette.baudron@groupama.com +33 1 4456 7253

Valérie Buffard

valerie.buffard@groupama.com +33 1 4456 7454

Groupama Assurances Mutuelles

8 – 10 rue d'Astorg - 75383 Paris cedex 08 - France +33 1 4456 7777

www.groupama.com

@GroupeGroupama

