

Key messages

SIGNIFICANT INCREASE OF THE OPERATING INCOME

Premium income €9.5bn

- Increase of premium income (+3.6%) in both Property & Casualty and Life
 & Health insurance
- Continued growth in France (+3.2%) and in international markets (+4.5%)

Net income €206m

- Strong increase in economic operating income (+€63m) at €217m
 - Continuing transformation of the life portfolio with a share in unitlinked policies in individual savings reserves up to 26.2%
 - Improved non-life combined ratio down to 98.1%
- Lower realized capital gains in the first half of 2018 (disposals of OTP Bank and Icade shares in the first half of 2017)

Solvency ratio 298%

- Solvency ratio of 167% without transitional measure
- Shareholders' equity of €8.9bn
- Total outstanding amount of mutual certificates of €504m



GROUPAMA GROUP HALF-YEAR 2018 RESULTS

- 1. Solid performance at 30/06/2018
- 2. Appendices



INCREASE IN PREMIUM INCOME

Groupama Revenue breakdown

Premium income	30/06/17	20/06/40	Like-for-like	
in millions of euros	Proforma	30/06/18	Δ	
P&C	5,185	5,292	+2.1%	
France	4,260	4,308	+1.1%	
International	925	984	+6.4%	
L&H	3,905	4,107	+5.2%	
France	3,500	3,701	+5.7%	
International	405	406	+0.4%	
Total Insurance	9,091	9,399	+3.4%	
Financial businesses	71	88	+24.2%	
Total – Groupama	9,161	9,487	+3.6%	

In France

- +3.2% growth
- Life & Health insurance (+5.7%)
 - Increase in unit-linked business segment in savings / pensions
 - Sustained growth in group health insurance
- Property & Casualty insurance (+1.1%)
 - Portfolio development in motor and home insurance

International

• Business growth of +4.5%

Financial activities

- Sound business momentum of Groupama Asset Management
 - with €100.3bn AUM

P&C: property and casualty insurance

L&H: life & health insurance



STRONG INTERNATIONAL ORGANIC GROWTH

Revenue breakdown - International insurance

in millions of euros	30/06/18	Like-for-like Δ
Italy	757	+3.4%
CEEC (Hungary, Romania, Bulgaria)	323	+4.6%
Other countries ⁽¹⁾	309	+7.3%
Total Insurance - International	1,390	+4.5%
China ⁽²⁾	170	+63.8%

⁽¹⁾ mainly Turkey and Greece

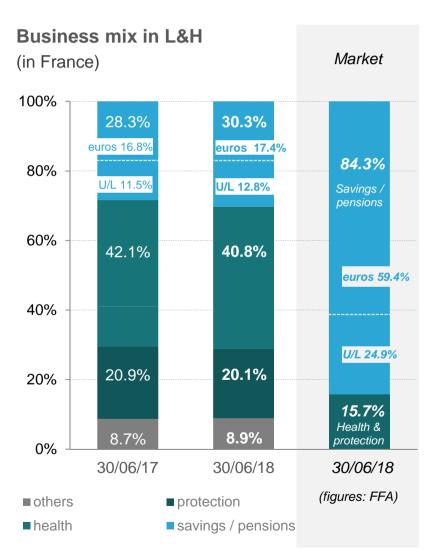
Sound business development

- +6.4% increase in Property & Casualty insurance and +0.4% increase in Life & Health insurance
- Higher revenues in all the international subsidiaries
 - Premium increase in Italy, especially in motor insurance
 - Good performances in the CEEC, especially in Romania in motor insurance
 - Strong growth in China, particularly in agriculture (+70%) and motor insurance (+27%)



⁽²⁾ Equity method accounted entity (50% of Groupama AVIC owned by Groupama)

L&H: HIGH PROPORTION OF HEALTH AND PROTECTION



L&H premium income of €3.7bn in France (+5.7%)

- Health and Protection represent more than 60% of the French L&H premium income
- French activity is conducted by Groupama Gan Vie (55%) particularly in Savings and Pensions and other entities (45%) essentially on Health and Protection

L&H Economic Operating Income

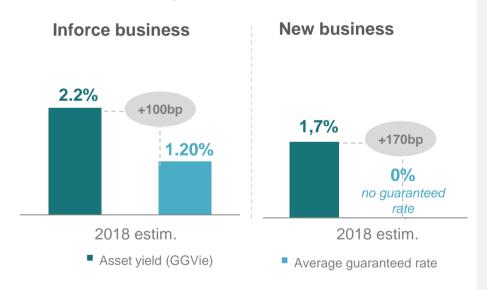
- 60% of the French L&H operating income comes from Health and Protection (excluding GGVie), whose profitability remains at a high level, up by + € 12m
- 40% of the French operating income comes from GGVie, which contribution increased by +€15m

	L	&H - Franc	e	L&H	L&H	
in€m	GGVIE	Other entities Total		International	Total	
30/06/18	57	86	143	13	156	
30/06/17	42	74	116	21	137	



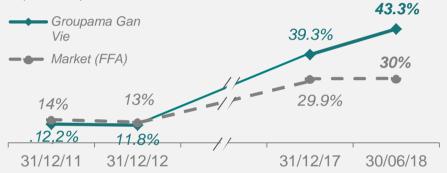
L&H: GROWING CONTRIBUTION OF SAVINGS & PENSIONS

Financial leeway - Groupama Gan Vie



Transformation in savings & pensions business mix Groupama Gan Vie

 % Unit-linked in revenue, individual savings & pensions (France)



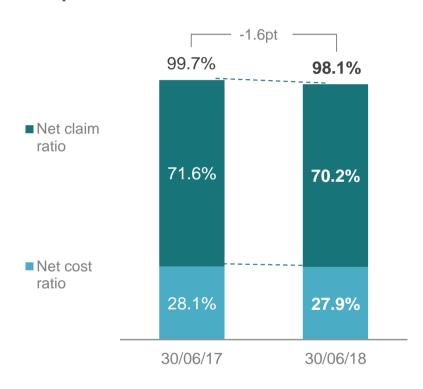
 % Unit-linked in revenue, individual savings outstanding (France)





P&C: IMPROVED TECHNICAL MARGINS

Groupama non-life combined ratio



Non-life combined ratio	30/06/17	30/06/18
France	99.4%	97.8%
International	100.9%	99.4%

Improvement in non-life combined ratio

- Reduction of the cost ratio (-0.2 pt)
- Improvement in the claim ratio (-1.4 pt)
 - Decrease in weather claims experience (-1.2 pt)
 - Lower large claims experience
 - Improved attritional ratio
 - Less favourable reinsurance result

Strong increase in P&C operating income (+ €57m)

Strong growth in France

In €m	P&C France	P&C International	P&C Total	
30/06/18	56	30	86	
30/06/17	7	22	29	



Group results

NET INCOME AT €206M

Breakdown of Groupama net income

In millions of €	30/06/17	30/06/18
Economic operating income	154	217
Net realised capital gains (1)	105	84
Long-term impairment losses on financial instruments (1)	-	-2
Gains or losses on financial assets booked at fair value (1)	19	-13
Financing expenses	-31	-27
Net profit from disposal activities (2)	127	-2
Other costs and income	-88	-51
Net income	286	206

€206m net income

- Strong growth in economic operating income to €217m
- Decrease in the level of realised capital gains and net income from divested businesses (disposals of OTP Bank and Icade shares in 2017)



⁽¹⁾ amounts net of profit sharing and tax

⁽²⁾ of which ICADE in 2017

Balance sheet

ASSET BREAKDOWN IN LINE WITH OUR TARGET

Asset portfolio breakdown



Financial assets diversification strategy

- Continued reinvestment mainly in bond assets >BBB with opportunistic diversifications into non-liquid assets (debts, equities and properties)
- Tactical management of risky assets (equities, high yield and emerging debts) in a more volatile market environment

Unrealised capital gains of €9.4bn

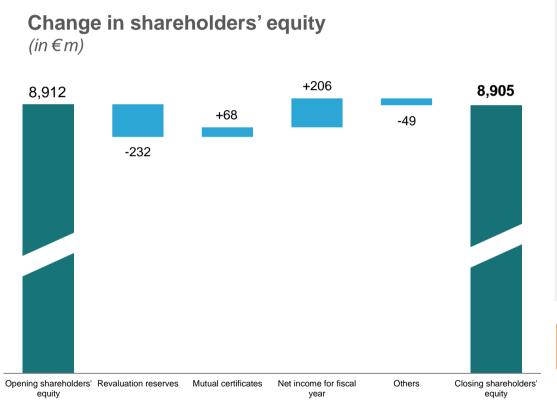
In€ billion	31/12/17	30/06/18
Bonds	6.9	6.1
Equities	1.0	0.8
Property	2.5	2.5
Total	10.4	9.4

⁽¹⁾ Fair value excluding unit linked, repurchase agreements and minorities



Balance sheet

STABLE SHAREHOLDERS' EQUITY



Successful placement of mutual certificates among Groupama's clients

- €504m of outstanding mutual certificates, of which €68m issued in 2018
- Unrestricted Tier1

Financial flexibility

- Stable level of subordinated debts at €2.2bn
- Stable debt-to-equity ratio at 25.1%

Fitch A- Positive Outlook
Insurer Financial Strength

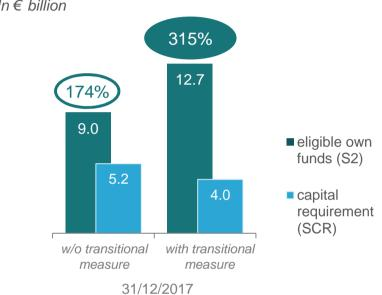


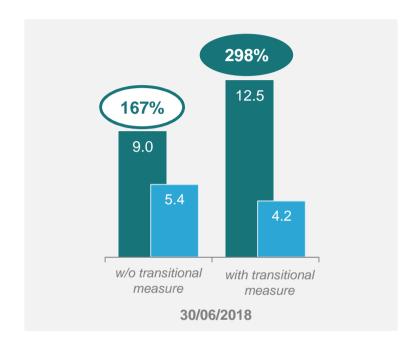
Balance sheet

STRONG SOLVENCY RATIO

Solvency ratio

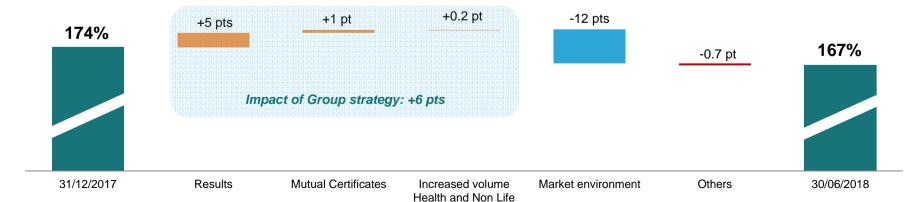






Solvency ratio roll-forward

ratio w/o transitional measure





GROUPAMA GROUP HALF-YEAR 2018 RESULTS

Solid performance at 30/06/2018

2. Appendices

- Asset portfolios
- Solvency 2: contribution to SCR by module
- Subordinated debts: maturity breakdown
- Transformation of Groupama's governing body



FIXED INCOME PORTFOLIO AT 30/06/2018

Breakdown by type of issuer

Market value	30/06/18
Sovereign debts	61.5%
Corporate debts, non financial	16.0%
Financial debts	18.0%
Others	0.9%
Total fixed income portfolio	100.0%

Breakdown by geographic area

Market value	Sovereign debts	Corporate debts, non financial
"Core" (France, Germany, Netherlands) • o/w France • o/w Germany	58.0% 56.9% 0.8%	56.4% 39.9% 13.0%
Other € zone countries • o/w Italy • o/w Spain	35.2% 22.2% 8.2%	10.0% 2.9% 2.2%
Rest of the world	6.9%	33.6%
30/06/18	100%	100%

Breakdown by issuer's rating

Market value	30/06/18
AAA	5.0%
AA	43.9%
A	20.3%
BBB	27.7%
< BBB & NR	3.1%
Total fixed income portfolio	100.0%

Breakdown by subordination

Market value	30/06/18
Senior	70.9%
Covered	13.6%
Subordinated	11.9% 0.5% 4.2%
Securitizations	0.0%
Others	3.6%
Total financial debts	100%



EXPOSURE TO € ZONE SOVEREIGN DEBTS

	31/12/17			30/06/18				
In€ millions	Cost value gross amount	Fair value gross amount	Unrealised capital gains or losses gross amount	Unrealised capital gains or losses net amount*	Cost value gross amount	Fair value gross amount	Unrealised capital gains or losses gross amount	Unrealised capital gains or losses net amount*
Spain	2,186	2,841	655	76	2,197	2,880	683	82
Ireland	18	20	2	1	18	19	1	1
Italy	7,121	8,641	1,519	233	7,108	8,116	1,008	152
Portugal	234	289	56	6	12	13	1	0
Greece	-	-	-	-	-	-	-	-
Total	9,559	11,790	2,232	316	9,335	11,028	1,693	235



EQUITY PORTFOLIO AT 30/06/2018

Breakdown by geographical area

Market value	30/06/18		
Europe • o/w GIIPS	78.4% 10.6%		
North America	16.9%		
Rest of the world	4.7%		
Total Equity portfolio (excl. strategic shareholdings)	100.0%		

Issuer breakdown

Market value	30/06/18		
Consumer goods, cyclical	18.0%		
Industrials	17.4%		
Commodities	4.3%		
Energy	4.5%		
Health	9.3%		
Utilities	2.5%		
Consumer goods, non cyclical	7.3%		
Financials	21.0%		
Technology	13.7%		
Telecommunications	1.9%		
Total Equity portfolio (excl. strategic shareholdings)	100.0%		



PROPERTY PORTFOLIO AT 31/12/2017

Breakdown by geographical area

Market value	31/12/17		
Paris	75%		
Business districts Paris' vicinity	23%		
Province	2%		
Total property portfolio (France)*	100%		

^{*} Groupama Immobilier perimeter

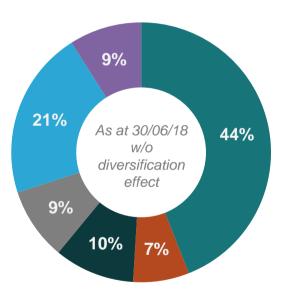
Breakdown by nature

Market value	31/12/17		
Commercial	76%		
Residential	20%		
Forests	4%		
Total property portfolio (France)*	100%		



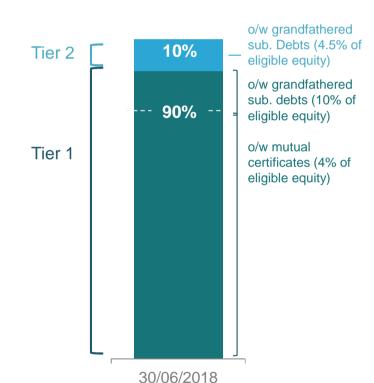
SOLVENCY 2: CONTRIBUTION TO SCR BY MODULE, ELIGIBLE EQUITY AND SENSITIVITY ANALYSIS

Contribution to SCR by risk



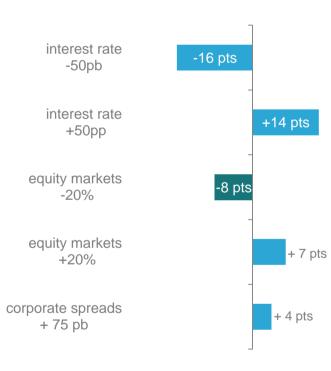
- Market risk
- Counterparty default risk
- Life underwriting risk
- Health underwriting risk
- Non-life underwriting risk
- Operational risk

Eligible equity (1)



Sensitivities

as at 31/12/17



(1) scope w/o financial activities



Groupama – combined perimeter

GROUPAMA ASSURANCES MUTUELLES SUBORDINATED DEBTS: MATURITY / CALL DATE BREAKDOWN



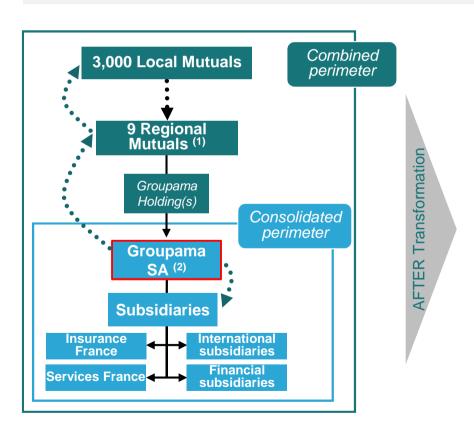
Туре	Outstanding amount as at 30/06/2018 (€m)	Coupon	Call date	Maturity date	S2 treatment	IFRS treatment
TSR	500	7.875%	27/10/2019	27/10/2039	Tier 2 (grandfathering)	Financial debts
TSDI	1,100	6.375%	28/05/2024	Perpetual	Tier 1 (grandfathering)	Own funds
TSR	650	6%	N/A	23/01/2027	Tier 2	Financial debts

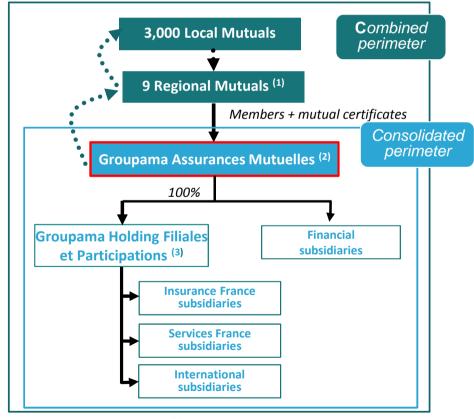


TRANSFORMATION OF GROUPAMA'S GOVERNING BODY

On 7 June 2018, Groupama SA became Groupama Assurances Mutuelles, the usual name of the « Caisse nationale de réassurance mutuelle agricole Groupama », the governing body of the Group

- This transformation gives the group its coherence based on its 3 levels of mutualisation (the local mutual, the regional mutual and the national mutual and provides legal and financial resources better suited to carry out growth operations, either mutualist or capitalist.
- It doesn't change the solvency of the Group or that of the governing body







(1) + 2 specialised and 2 overseas mutuals

(2) Subordinated debts issued at this level

GROUPAMA CONTACTS

Cyril Roux
Group Chief Financial Officer
cyril.roux@groupama.com

Sylvain Burel Group Communications Director sylvain.burel@groupama.com

Investor Relations

Yvette Baudron

yvette.baudron@groupama.com +33 1 4456 7352

Valérie Buffard

valerie.buffard@groupama.com +33 1 4456 7454

Groupama Assurances Mutuelles

8 – 10 rue d'Astorg - 75383 Paris cedex 08 - France +33 1 4456 7777

www.groupama.com
@GroupeGroupama y

